

Self-Propelled Scissor Lifts

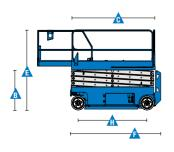
GS[™]-2032, GS-2632 & GS-3232

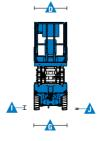
Specifications

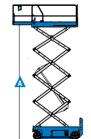
Models	GS-2032		GS-2632		GS-3232	
Measurements	Metric	US	Metric	US	Metric	US
Vorking height maximum*	7.90 m	25 ft 11 in	9.80 m	32 ft 1 in	11.50 m	37 ft 8 in
A Platform height maximum w/load sense	5.90 m	19 ft 5 in	7.80 m	25 ft 6 in	9.50 m	31 ft 4 in
Platform height stowed	1.03 m	3 ft 4.5 in	1.16 m	3 ft 9.5 in	1.29 m	4 ft 2.75 in
Platform length - outside	2.26 m	7 ft 5 in	2.26 m	7 ft 5 in	2.26 m	7 ft 5 in
extended	3.18 m	10 ft 5 in	3.18 m	10 ft 5 in	3.18 m	10 ft 5 in
lide-out platform extension deck	91 cm	3 ft	91 cm	3 ft	91 cm	3 ft
↑ Platform width - outside	81 cm	2 ft 8 in	81 cm	2 ft 8 in	81 cm	2 ft 8 in
uardrail height	1.10 m	3 ft 7 in	1.10 m	3 ft 7 in	1.10 m	3 ft 7 in
oeboard height	15 cm	6 in	15 cm	6 in	15 cm	6 in
Height - stowed: bolted rails	2.13 m	7 ft	2.26 m	7 ft 5 in	2.39 m	7 ft 10 in
rails folded	1.78 m	5 ft 9 in	1.91 m	6 ft 3 in	2.03 m	6 ft 8 in
Length - stowed	2.44 m	8 ft	2.44 m	8 ft	2.44 m	8 ft
Length - extended	3.33 m	10 ft 11 in	3.33 m	10 ft 11 in	3.33 m	10 ft 11 in
♠ Width	81 cm	2 ft 8 in	81 cm	2 ft 8 in	81 cm	2 ft 8 in
Mheelbase	1.85 m	6 ft 1 in	1.85 m	6 ft 1 in	1.85 m	6 ft 1 in
▲ Ground clearance - center	9.5 cm	3.76 in	9.5 cm	3.76 in	9.5 cm	3.76 in
• with pothole guards deployed	2 cm	0.75 in	2 cm	0.75 in	2 cm	0.75 in
Productivity		24				
laximum platform occupancy (in/out) ¹	2/1	2/1	2/-	2/-	2/-	2/-
ift capacity	363 kg	800 lbs	227 kg	500 lbs	227 kg	500 lbs
rive height	full heig	,	full heig		6.71 m	22 ft
Orive speed - stowed	3.5 km/h	2.2 mph	3.5 km/h	2.2 mph	3.5 km/h	2.2 mph
Prive speed - raised	0.8 km/h	0.5 mph	0.8 km/h	0.5 mph	0.8 km/h	0.5 mph
aradeability - stowed**	30%		25%		25%	
Max outrigger levelling: front to back					3°	
Max outrigger levelling: side to side					5°	
urning radius - inside	zero	zero	zero	zero	zero	zero
urning radius - outside	2.13 m	7 ft	2.13 m	7 ft	2.13 m	7 ft
aise / lower speed	30 / 34 sec	30 / 34 sec	30 / 40 sec	30 / 40 sec	57 / 40 sec	57 / 40 sec
ontrols	proportional		proportional		proportional	
rive	dual front wheel		dual front wheel		dual front wheel	
Multiple disc brakes			dual rea		dual rear	
yres - solid non-marking	38 x 13 x 28 cm	15 x 5 x 11 in	38 x 13 x 28 cm	15 x 5 x 11 in	38 x 13 x 28 cm	15 x 5 x 11 in
Power						
ower source	24 V DC (four 6V 225 Ah batteries)		24 V DC (four 6V 225 Ah batteries)		24 V DC (four 6V 225 Ah batteries	
lydraulic system capacity	14.2 L	3.75 gal	14.2 L	3.75 gal	14.2 L	3.75 gal
Sound & Vibration Levels						
ound pressure level (ground workstation)	<70 dBA	<70 dBA	<70 dBA	<70 dBA	<70 dBA	<70 dBA
ound pressure level (platform workstation)	<70 dBA	<70 dBA	<70 dBA	<70 dBA	<70 dBA	<70 dBA
/ibration	<2.5 m/s ²	<8 ft 2 in/s ²	<2.5 m/s ²	<8 ft 2 in/s ²	<2.5 m/s ²	<8 ft 2 in/s ²
Veight***	1,825 kg	4,024 lbs	1,956 kg	4,313 lbs	2,352 kg	5,185 lbs
	. •	-	. •	•		•

Standards Compliance

EU Directives: 2006/42/EC - Machinery (harmonized standard EN280:2013); 2004/108/EC (EMC); 2006/95/EC (LVD)







¹ Indoor use only for the GS-2632 and GS-3232

07/15 Part No. B109378UK

www.genielift.co.uk www.genielift.me

^{*} The metric equivalent of working height adds 2 m to platform height.

Gradeability applies to driving on slopes. See operator's manual for details regarding slope ratings.
Weight will vary depending on options and/or country standards.



Self-Propelled Scissor Lifts

GS™-2032, GS-2632 & GS-3232

Features

Standard Features

Measurements

GS-2032

- 7.90 m (25 ft 11 in) working height
- Up to 363 kg (800 lbs) lift capacity

- 9.80 m (32 ft 1 in) working height
- Up to 227 kg (500 lbs) lift capacity

- 11.50 m (37 ft 8 in) working height
- Up to 227 kg (500 lbs) lift capacity

Productivity

- Bolted rails with half-height swing gate
- Smart Link[™] control system (joystick, 2 lift speeds & 2 selectable proportional drive speeds, user-friendly diagnostics)
- Rear recessed charger receptacle
- Platform control with battery charge indicator
- On-board diagnostic system
- AC power to platform
- Lanyard attachment points
- Manual platform lowering valve
- Emergency stop at both platform and ground controls
- Rear wheel multiple disc brakes
- · Front wheel hydraulic dynamic braking
- Manual brake release
- Swing-out component trays
- Pothole guards
- Tilt level sensor with audible alarm
- Descent alarm
- Flashing beacons
- Electronic horn
- Hour meter
- Certified load sensor
- Telematics-Ready Connector

Power

- 24 V DC battery pack
- Universal 20 amp smart charger

Easily Configured To Meet Your Needs

Platform

- 2.26 x 0.81 m (7 ft 5 in x 2 ft 8 in) steel platform
- 0.91 m (3 ft) extension deck

• 24 V DC (four 6 V 225 Ah batteries)

Outriggers

- Automatic levelling outriggers (on GS-3232 only, standard)
- No outriggers

Drive

Dual front wheel drive

Tyres

Solid non-marking

Options & Accessories

Productivity Options

- · Air line to platform
- Power to platform (incl. plug, socket and ground fault interrupt leakage on
- Biodegradable hydraulic oil(2)
- Track & Trace⁽¹⁾ (GPS unit providing machine location & operating information)
- Motion alarm package
- Automotive horn

Power Options

- Maintenance-free batteries
- Low temperature cut-out module(3)





(2) Available on selected models only. See your Genie representative for further information.

(3) For outdoor models only - not necessary for indoor models





Jøma Lift Teknik A/S

Nordager 24, DK 6000 Kolding, Denmark. Tel: +45 75864333 Email: info@genielift.dk www.Genielift.dk

Worldwide Manufacturing And Distribution

Australia - Brazil - Caribbean - Central America - China - France - Germany - Italy - Japan - Korea - Mexico - Russia - Southeast Asia - Spain - Sweden - United Arab Emirates - United Kingdom - United States