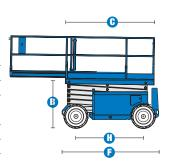
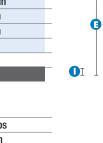
GS™-2668 RT & GS™-3268 RT



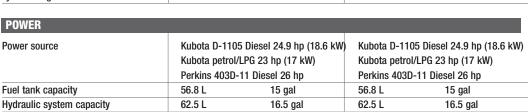
Specifications

MODELS	GS™-2668 RT		GS™.	-3268 RT
MEASUREMENTS	Metric	US	Metric	US
Working height maximum*	9.92 m	32 ft	11.75 m	38 ft
Platform height maximum	7.92 m	26 ft	9.75 m	32 ft
B Platform height - stowed	1.19 m	3 ft 10.75 in	1.31 m	4 ft 3.75 in
Description Platform length - outside	2.51 m	8 ft 3 in	2.51 m	8 ft 3 in
- extended	2.96 m	9 ft 9 in	2.96 m	9 ft 9 in
Slide-out platform extension deck	1.10 m	3 ft 6 in	1.10 m	3 ft 6 in
Platform width - outside	1.55 m	5 ft 1 in	1.55 m	5 ft 1 in
Toeboard height	15 cm	6 in	15 cm	6 in
B Height - stowed**	2.32 m	7 ft 7.5 in	2.57 m	8 ft 5 in
rails lowered	1.70 m	5 ft 7 in	1.83 m	6 ft
Length - stowed	2.67 m	8 ft 9 in	2.67 m	8 ft 9 in
platform extended	3.75 m	12 ft 4 in	3.75 m	12 ft 4 in
with outriggers	3.43 m	11 ft 3 in	3.43 m	11 ft 3 in
G Width	1.73 m	5 ft 8 in	1.73 m	5 ft 8 in
1 Wheelbase	1.85 m	6 ft 1 in	1.85 m	6 ft 1 in
Ground clearance - centre	20 cm	8 in	20 cm	8 in

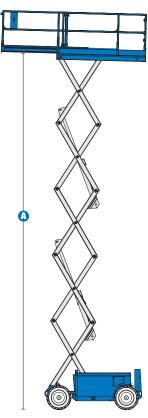




PROPILITE WITH					
PRODUCTIVITY					
Maximum platform occupancy	4/4	4/4	4/2	4/2	
(indoor/outdoor)					
Lift capacity	567 kg	1,250 lbs	454 kg	1,000 lbs	
Drive speed - stowed	6.1 km/h	3.8 mph	6.1 km/h	3.8 mph	
Drive speed - raised	0.8 km/h	0.5 mph	0.8 km/h	0.5 mph	
Gradeability-stowed***	35%	35%	30%	30%	
Maximum outrigger levelling:					
front to back	6.6°	6.6°	6.6°	6.6°	
side to side	10.6°	10.6°	10.6°	10.6°	
Turning radius - inside	1.52 m	5 ft	1.52 m	5 ft	
Turning radius - outside	3.68 m	12 ft 1 in	3.68 m	12 ft 1 in	
Raise/lower speed	30/35 sec	30/35 sec	40/37 sec	40/37 sec	
Controls	proportional	proportional	proportional	proportional	
Drive	four wheel	four wheel	four wheel	four wheel	
Tyres - rough terrain	30 x 60 cm	12 x 23.5 in	30 x 60 cm	12 x 23.5 in	



	02.0 2	10.0 ga.	02.0 2	1010 941
WEIGHT****				
	3,236 kg	7,194 lbs	3,771 kg	8,314 lbs
CE max	3,798 kg	8,373 lbs	4,306 kg	9,493 lbs
Weight modifiers for options:				
Outriggers	add 483 kg	1,064 lbs	483 kg	1,064 lbs
Generator	add 48 kg	105 lbs	48 kg	405 lbs
Non marking rough terrain tyres	add 323 kg	712 lbs	add 323 kg	712 lbs



STANDARDS COMPLIANCE

CE EN280, PB-10-611-03

* The metric equivalent of working height adds 2 m to platform height. U.S. adds 6 ft to platform height.

**Based on RT tyres; deduct 5.8 cm (2 in) for turf and non-marking tyres.

**Gradeability applies to driving on slopes. Gradeability may vary depending on the weight of options installed on machine. See Operator's Manual for details regarding slope ratings.

***Weight varies depending on options and country standards.

www.genieindustries.com 01/09 Part No. B109350UK



SELF-PROPELLED SCISSOR LIFTS

GS™-2668 RT & GS™-3268 RT

Features

STANDARD FEATURES

MEASUREMENTS

GS™-2668RT

- 9.92 m (32 ft) working height
- Up to 567 kg (1,250 lb) lift capacity

GS™-3268RT

- 11.75 m (38 ft) working height
- Up to 454 kg (1,000 lb) lift capacity

PRODUCTIVITY

- 2.51 x 1.55 m (8 ft 3 in x 5 ft 1 in) steel frame with replaceable aluminium deck
- 1.22 m (4 ft) platform extension deck
- Folding guardrails
- Proportional lift and drive
- Onboard diagnostic system
- AC power to platform
- Full-height swing gate
- Positive traction control
- Four-wheel braking
- Swing-out engine tray
- Foam-filled rough terrain tyres
- Tilt level sensor with audible alarm
- Descent alarm
- Horn
- Hour meter
- · Certified load sensor

• Kubota D-1105 Diesel 24.9 hp (18.6 kW)



OPTIONS & ACCESSORIES

PRODUCTIVITY

- · Automatic levelling hydraulic outriggers
- · Air line to platform
- Non-marking rough terrain tyres 30 x 60 cm (12 x 23.5 in)
- Dual flashing beacons
- Motion alarm
- Platform work lights
- Biodegradable hydraulic oil
- · Fire resistant oil

POWER

- Kubota diesel 24.9 hp (18.6 kW)
- Kubota petrol/LPG 23 hp (17 kW)
- Perkins 403D 11 Diesel 26 hp
- 2000 watt generator (110 V/60 Hz)
- Cold weather packages for all engines (not CE)
- Diesel scrubber (Perkins)
- Hydraulic oil cooler
- LPG steel tank only, 15 kg (33.5 lb)
- · Additional LPG tank and carrier

Distributed By:

Millennium House **Brunel Drive** Newark NG24 2DE

Tel: +44 (0)1476 584333 Fax: +44 (0)1476 584334

10. ZA de la Croix St. Mathieu 28320 Gallardon

Tel: +33 (0)2 37 26 09 99 Fax: +33 (0)2 37 26 09 98

Germany

Finienwea 3 28832 Achim/Bremen

Tel: +49 (0)4202 8852-0 Fax: +49 (0)4202 8852-25

Spain

Gaià 31, Pol. Ind. Plá d'en Coll 08110 Montcada i Reixac

Spain

Tel: +34 93 572 50 90 Fax: +34 93 572 50 91

Scandinavia

Importgatan 17 422 46 Hisings Backa

Tel: +46 31 57 51 00 Fax: +46 31 57 90 20

Middle East

Terex Middle East PO Box 282325, Dubai U.A.E.

Tel: +971 4 885 8030 Fax: +971 4 885 6364 Email: awp.infome@terex.com

Genie United States

18340 NE 76th Street P.O. Box 97030 Redmond, WA USA 98073-9730 Tel: +1 425 881-1800 Fax: +1 425 883-3475

Email: AWP-InfoEurope@terex.com

Effective date: January, 2009. Product specifications and prices are subject to change without notice or obligation. The photographs and/or drawings in this document are for illustrative purposes only. Refer to the appropriate Operator's Manual for instructions on the proper use of this equipment. Failure to follow the appropriate Operator's Manual when using our equipment or to otherwise act irresponsibly may result in serious injury or death. The only warranty applicable to our equipment is the standard written warranty applicable to the particular product and sale and we make no other warranty, expressed or implied. Products and services listed may be trademarks, service marks or trade-names of Terex Corporation, Genie Industries, Inc. and/or their subsidiaries in the U.S.A. and many other countries. All rights are reserved. Terex is a Registered Trademark of Terex Corporation in the U.S.A. and many other countries. Genie is a Registered Trademark of Genie Industries, Inc in the U.S.A. and many other countries. Genie is a Terex Company. Copyright 2009 Terex Corporation

01/09 Part No. B109350UK www.genieindustries.com