

# Self-Propelled Scissor Lifts

GS<sup>™</sup>-1530 & GS-1532, GS-1930 & GS-1932

### **Specifications**

GS-1530		CC 1522		00 4000				
	GS-1530		GS-1532		GS-1930		GS-1932	
Metric	US	Metric	US	Metric	US	Metric	US	
6.57 m	21 ft	6.57 m	21 ft	7.79 m	25 ft	7.79 m	25 ft	
4.57 m	15 ft	4.57 m	15 ft	5.79 m	19 ft	5.79 m	19 ft	
0.97 m	3 ft 2 in	0.97 m	3 ft 2 in	1.00 m	3 ft 4 in	1.00 m	3 ft 4 in	
1.63 m	5 ft 4 in	1.63 m	5 ft 4 in	1.63 m	5 ft 4 in	1.63 m	5 ft 4 in	
2.54 m	8 ft 4 in	2.54 m	8 ft 4 in	2.54 m	8 ft 4 in	2.54 m	8 ft 4 in	
0.91 m	3 ft	0.91 m	3 ft	0.91 m	3 ft	0.91 m	3 ft	
0.74 m	2 ft 5 in	0.74 m	2 ft 5 in	0.74 m	2 ft 5 in	0.74 m	2 ft 5 in	
1.10 m	3 ft 7 in	1.10 m	3 ft 7 in	1.10 m	3 ft 7 in	1.10 m	3 ft 7 in	
0.15 m	6 in	0.15 m	6 in	0.15 m	6 in	0.15 m	6 in	
2.03 m	6 ft 9 in	2.03 m	6 ft 9 in	2.11 m	6 ft 11 in	2.11 m	6 ft 11 in	
1.73 m	5 ft 8 in	1.73 m	5 ft 8 in	1.75 m	5 ft 9 in	1.75 m	5 ft 9 in	
1.83 m	6 ft	1.83 m	6 ft	1.83 m	6 ft	1.83 m	6 ft	
2.74 m	9 ft	2.74 m	9 ft	2.74 m	9 ft	2.74 m	9 ft	
0.76 m	2 ft 6 in	0.813 m	2 ft 8 in	0.76 m	2 ft 6 in	0.813 m	2 ft 8 in	
1.32 m	4 ft 4 in	1.32 m	4 ft 4 in	1.32 m	4 ft 4 in	1.32 m	4 ft 4 in	
6 cm	2.4 in	6 cm	2.4 in	6 cm	2.4 in	6 cm	2.4 in	
2 cm	0.75 in	2 cm	0.75 in	2 cm	0.75 in	2 cm	0.75 in	
2	2/-		2/1		2/-		2/1	
272 kg	600 lbs	272 kg	600 lbs	227 kg	500 lbs	227 kg	500 lbs	
113 kg	250 lb	113 kg	250 lb	113 kg	250 lb	113 kg	250 IIb	
	6.57 m 9. 4.57 m 0.97 m 1.63 m 2.54 m 0.91 m 0.74 m 1.10 m 0.15 m 2.03 m 1.73 m 1.83 m 2.74 m 0.76 m 1.32 m 6 cm 2 cm	6.57 m 21 ft 4.57 m 15 ft 0.97 m 3 ft 2 in 1.63 m 5 ft 4 in 2.54 m 8 ft 4 in 0.91 m 3 ft 0.74 m 2 ft 5 in 1.10 m 3 ft 7 in 0.15 m 6 in 2.03 m 6 ft 9 in 1.73 m 5 ft 8 in 1.83 m 6 ft 2.74 m 9 ft 0.76 m 2 ft 6 in 1.32 m 4 ft 4 in 6 cm 2.4 in 2 cm 0.75 in	6.57 m 21 ft 6.57 m  4.57 m 15 ft 4.57 m  0.97 m 3 ft 2 in 0.97 m  1.63 m 5 ft 4 in 1.63 m  2.54 m 8 ft 4 in 2.54 m  0.91 m 3 ft 0.91 m  0.74 m 2 ft 5 in 0.74 m  1.10 m 3 ft 7 in 1.10 m  0.15 m 6 in 0.15 m  2.03 m 6 ft 9 in 2.03 m  1.73 m 5 ft 8 in 1.73 m  1.83 m 6 ft 1.83 m  2.74 m 9 ft 2.74 m  0.76 m 2 ft 6 in 0.813 m  1.32 m 4 ft 4 in 1.32 m  6 cm 2.4 in 6 cm  2 cm 0.75 in 2 cm	6.57 m 21 ft 6.57 m 21 ft 4.57 m 15 ft 0.97 m 3 ft 2 in 0.97 m 3 ft 2 in 0.97 m 3 ft 2 in 1.63 m 5 ft 4 in 2.54 m 8 ft 4 in 2.54 m 8 ft 4 in 0.91 m 3 ft 0.91 m 3 ft 0.74 m 2 ft 5 in 1.10 m 3 ft 7 in 1.10 m 3 ft 7 in 0.15 m 6 in 0.15 m 6 in 2.03 m 6 ft 9 in 1.73 m 5 ft 8 in 1.73 m 5 ft 8 in 1.83 m 6 ft 1.83 m 6 ft 2.74 m 9 ft 2.74 m 9 ft 0.76 m 2 ft 6 in 0.813 m 2 ft 8 in 1.32 m 4 ft 4 in 1.32 m 4 ft 4 in 2 cm 0.75 in 272 kg 600 lbs 272 kg 600 lbs	6.57 m 21 ft 6.57 m 21 ft 7.79 m 4.57 m 15 ft 4.57 m 15 ft 5.79 m 0.97 m 3 ft 2 in 0.97 m 3 ft 2 in 1.00 m 1.63 m 5 ft 4 in 1.63 m 5 ft 4 in 1.63 m 2.54 m 8 ft 4 in 2.54 m 8 ft 4 in 2.54 m 0.91 m 3 ft 0.91 m 3 ft 0.91 m 0.74 m 2 ft 5 in 0.74 m 2 ft 5 in 0.74 m 1.10 m 3 ft 7 in 1.10 m 3 ft 7 in 1.10 m 0.15 m 6 in 0.15 m 6 in 0.15 m 2.03 m 6 ft 9 in 2.03 m 6 ft 9 in 2.11 m 1.73 m 5 ft 8 in 1.73 m 5 ft 8 in 1.75 m 1.83 m 6 ft 1.83 m 6 ft 1.83 m 2.74 m 9 ft 2.74 m 9 ft 2.74 m 0.76 m 2 ft 6 in 0.813 m 2 ft 8 in 0.76 m 1.32 m 4 ft 4 in 1.32 m 4 ft 4 in 1.32 m 6 cm 2.4 in 6 cm 2.4 in 6 cm 2 cm 0.75 in 2 cm  2/- 272 kg 600 lbs 272 kg 600 lbs 227 kg	6.57 m 21 ft 6.57 m 21 ft 7.79 m 25 ft 4.57 m 15 ft 4.57 m 15 ft 5.79 m 19 ft 0.97 m 3 ft 2 in 0.97 m 3 ft 2 in 1.00 m 3 ft 4 in 1.63 m 5 ft 4 in 1.63 m 5 ft 4 in 2.54 m 8 ft 4 in 2.54 m 8 ft 4 in 2.54 m 8 ft 4 in 0.91 m 3 ft 0.74 m 2 ft 5 in 0.74 m 2 ft 5 in 0.74 m 2 ft 5 in 1.10 m 3 ft 7 in 1.10 m 3 ft 7 in 1.10 m 3 ft 7 in 0.15 m 6 in 1.73 m 5 ft 8 in 1.83 m 6 ft 1.83 m 6 ft 1.83 m 6 ft 2.74 m 9 ft 2.74 m 9 ft 0.76 m 2 ft 6 in 0.813 m 2 ft 8 in 0.76 m 2 ft 6 in 1.32 m 4 ft 4 in 1.32 m 4 ft 4 in 1.32 m 4 ft 4 in 1.32 m 0.75 in 2 cm 0.75 in 2 cm 0.75 in	6.57 m 21 ft 6.57 m 21 ft 7.79 m 25 ft 7.79 m 9 4.57 m 15 ft 4.57 m 15 ft 5.79 m 19 ft 1.00 m 3 ft 4 in 1.00 m 3 ft 4 in 1.00 m 1.63 m 5 ft 4 in 1.63 m 1.74 m 1.10 m	

Max platform occupancy (in/out)1	2/-		2/1		2/-		2/1	
Lift capacity	272 kg	600 lbs	272 kg	600 lbs	227 kg	500 lbs	227 kg	500 lbs
Lift capacity - extension deck	113 kg	250 lb	113 kg	250 lb	113 kg	250 lb	113 kg	250 llb
Drive height	full height		full height		full height		full height	
Drive speed - stowed	4.0 km/h	2.5 mph	4.0 km/h	2.5 mph	4.0 km/h	2.5 mph	4.0 km/h	2.5 mph
Drive speed - raised	0.8 km/h	0.5 mph	0.8 km/h	0.5 mph	0.8 km/h	0.5 mph	0.8 km/h	0.5 mph
Gradeability - stowed**	30%	30%	30%	30%	25%	25%	25%	25%
Turning radius - inside	zero	zero	zero	zero	zero	zero	zero	zero
Turning radius - outside	1.55 m	5 ft 1 in	1.55 m	5 ft 1 in	1.55 m	5 ft 1 in	1.55 m	5 ft 1 in
Raise / lower speed	16 / 29 sec	16 / 29 sec	16 / 29 sec	16 / 29 sec	16 / 29 sec	16 / 29 sec	16 / 29 sec	16 / 29 sec
Controls	proportional		proportional		proportional		proportional	
Drive	dual front wheel		dual front wheel		dual front wheel		dual front wheel	
Multiple disc brakes	dual rea	r wheel	dual rear wheel		dual rear wheel		dual rear wheel	
Tyres - solid non-marking	30x11x20 cm12x4.5x8 in		30x11x20 cm 12x4.5x8 in		30x11x20 cm 12x4.5x8 in		30x11x20 cm 12x4.5x8 in	

#### Power

Power source	24 V (four 6 V 225 Ah batteries)							
Hydraulic system capacity	14.2 L	3.8gal	14.2 L	3.8 gal	14.2 L	3.8 gal	14.2 L	3.75 gal
Sound & Vibration Levels								
Sound pressure level (ground workstation)	<70 dBA	<70 dBA	<70 dBA	<70 dBA	<70 dBA	<70 dBA	<70 dBA	<70 dBA
		70 -ID 4	<70 dBA					
Sound pressure level (platform workstation)	<70 dBA	<70 dBA		UDA		<10 ubn	<10 ubn	<10 ub/1


1,269 kg

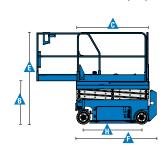
#### Standards Compliance

EU Directives: 2006/42/EC - Machinery (harmonized standard EN280); 2004/108/EC (EMC); 2006/95/EC (LVD)

2,797 lbs

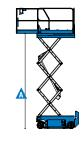
1,476 kg





1,257 kg

2,771 lbs



3,255 lbs

\* The metric equivalent of working height adds 2 m to platform

1,503 kg

3,313 lbs

- height.

  'Gradeability applies to driving on slopes, see Operator's Manual for details regarding slope ratings.

  \*\*\* Weight will vary depending on options and/or country



# Self-Propelled Scissor Lifts

GS<sup>™</sup>-1530 & GS-1532, GS-1930 & GS-1932

### **Features**

## Standard Features

#### Measurements

#### GS-1530 & GS-1532

- 6.57 m (21 ft) working height
- Up to 272 kg (600 lbs) lift capacity

#### GS-1930 & GS-1932

- 7.79 m (25 ft) working height
- Up to 227 kg (500 lbs) lift capacity

#### **Productivity**

- Folding rails with half-height swing gate
- Smart Link™ control system (joystick, 2 lift speeds & 2 selectable proportional drive speeds, user-friendly diagnostics)
- Rear recessed charger receptacle
- Platform control with battery charge indicator
- On-board diagnostic system
- AC power to platform
- Lanyard attachment points
- Manual platform lowering valve
- Emergency stop at both platform and ground controls
- · Rear wheel multiple disc brakes
- Front wheel hydraulic dynamic braking
- Manual hydraulic brake release
- Swing-out component trays
- Pothole guards
- Tilt level sensor with audible alarm
- Descent alarm
- Flashing LED beacons
- Electronic horn
- Hour meter
- Telematics-Ready Connector

#### Power

- 24 V DC battery pack
- Universal 20 amp smart charger

#### Easily Configured To Meet Your Needs

#### Platform

- 1.63 x 0.74 m (5 ft 4 in x 2 ft 5 in) steel platform
- 0.91 m (3 ft) slide-out extension deck

• 24 V DC (four 6 V 225 Ah batteries)

#### Drive

• Dual front wheel drive

#### Tyres

Solid non-marking

#### **Options & Accessories**

#### **Productivity Options**

- Air line to platform
- Power to platform: plug, socket, with optional Residual-current Circuit Breaker with Overcurrent protection
- Biodegradable hydraulic oil
- Track & Trace<sup>(1)</sup> (GPS unit providing machine location & operating information)
- Motion alarm package
- Automotive horn

#### **Power Options**

- Maintenance-free batteries
- Low-temperature cut-out module







#### Jøma Lift Teknik A/S

Nordager 24, DK 6000 Kolding, Denmark. Tel: +45 75864333 Email: info@genielift.dk www.Genielift.dk

#### Worldwide Manufacturing And Distribution

Australia · Brazil · Caribbean · Central America · China · France · Germany · Italy · Japan · Korea · Mexico · Russia · Southeast Asia · Spain · Sweden · United Arab Emirates · United Kingdom · United States

Product specifications and prices are subject to change without notice or obligation. The photographs and/or drawings in this document are for illustrative purposes only. Refer to the appropriate Operator's Manual for instructions on the proper use of this equipment. Failure to follow the appropriate Operator's Manual when using our equipment or to otherwise act irresponsibly may result in serious injury or death. The only warranty applicable to our equipment is the standard written warranty applicable to the particular product and sale and we make no other warranty, express or implied. Products and services listed maybe trademarks, service marks or trade names of Trade names of Treas Corporation.

Updated: 09/19 www.genielift.com/en-gb

<sup>(1)</sup> Includes a first 2 years subscription